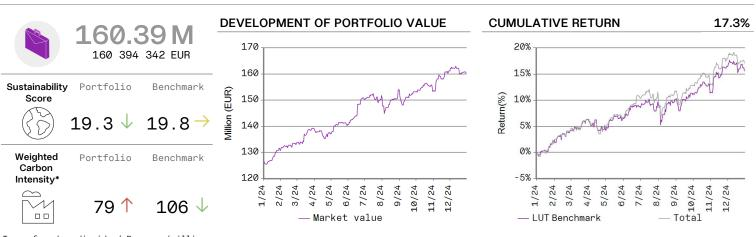


LUT - University Created: 19.02.2025 Date: 01.01.2024 - 31.12.2024 Currency: EUR





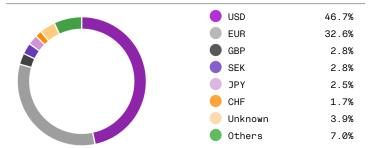
Tons of carbon dioxide / Revenue (million USD)

Portfolio	M-value (EUR)	YTD (EUR)	YTD	1m	3m	1 year	3 years (ann.)	5 years 1 (ann.)	L0 years (ann.)	From start (ann.)	Withdrawals and deposits
Investments total	160 394 342	22 900 851	17.26%	-0.55%	3.92%	17.26%	5.77%	6.84%	5.87%	5.29%	7 776 832

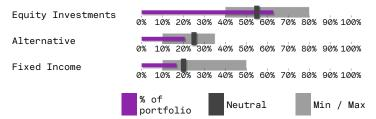
ASSET CLASS



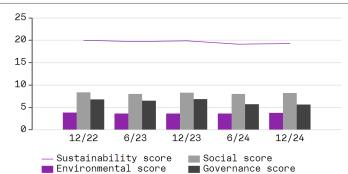
CURRENCY EXPOSURE - X-RAY*



INVESTMENT POLICY



TREND OF ESG RISK



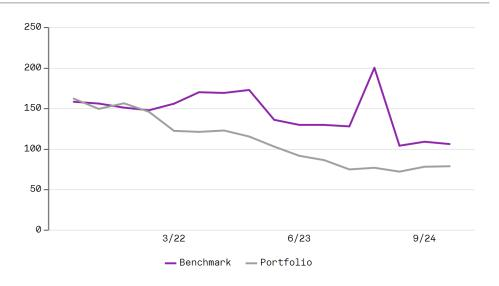
	% of portfolio (30.12.2024)	Period	YTD	1 month	3 month	6 month
Equity Investments	62.9%	26.99%	26.99%	-1.08%	5.86%	8.77%
Alternative	20.5%	3.36%	3.36%	0.92%	1.12%	1.33%
Fixed Income	16.7%	4.45%	4.45%	-0.41%	0.32%	3.63%
Total	100.0%	17.26%	17.26%	-0.55%	3.92%	6.19%
LUT benchmark		15.75%	15.75%	-0.61%	4.21%	6.41%

* The weighted carbon intensity (average carbon intensity) relates emissions to the company's revenue. The reported figure is a weighted average of the carbon intensity of the investments. Emissions include so-called Scope 1 and Scope 2 emissions, i.e., emissions from the company's operational activities and the energy purchased by the company.

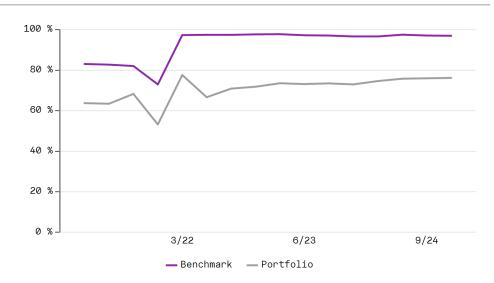




TREND OF WEIGHTED CARBON INTENSITY



TREND OF COVERAGE



TREND OF ESG RISK



TREND OF CARBON RISK

